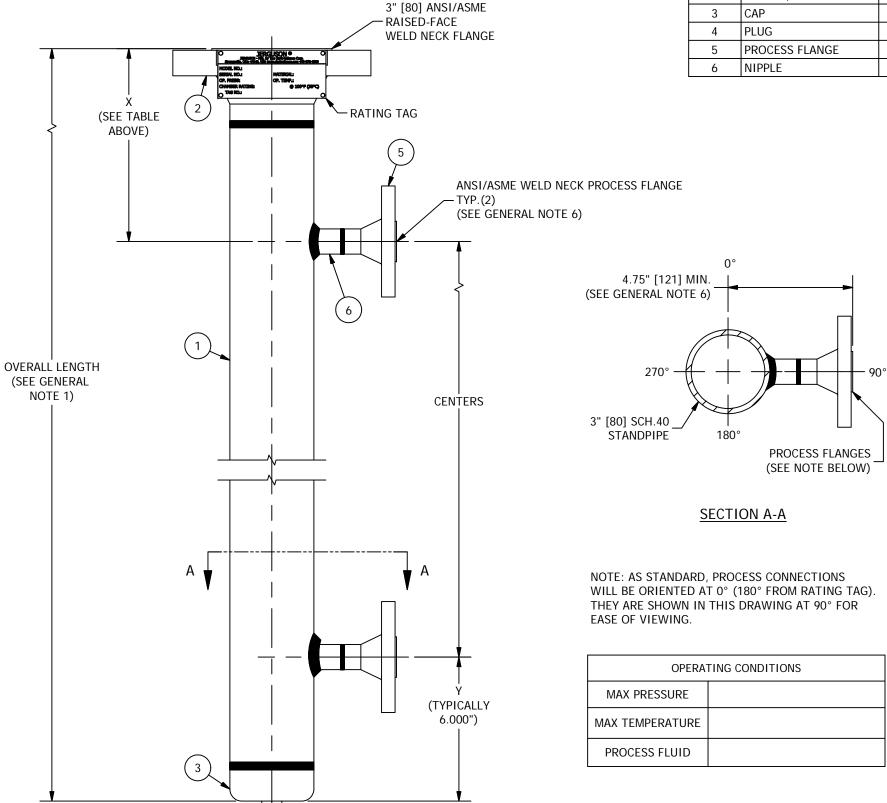
## **GENERAL NOTES:**

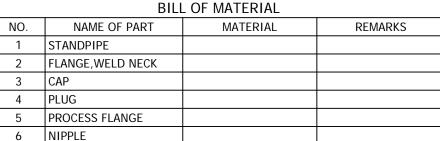
- 1. DIMENSIONS
- SHOWN IN INCHES W/ MM EQUIVALENTS IN BRACKETS
- OVERALL LENGTH = CENTERS + X + Y
- 2. OPERATING CONDITIONS
- MAX PRESSURE & MAX TEMPERATURE REQUIRED FOR PROPER GAGE DESIGN
- 3. PART NUMBER
- CONSULT "MAGNICATOR® II MAGNETIC LIQUID LEVEL INDICATION PRODUCTS" (BULLETIN M100.01) FOR COMPLETE PART NUMBER DETAILS & LIST OF AVAILABLE OPTIONS
- FOLLOW MAGNICATOR® II PART NUMBERING FORMAT, REPLACING "MII" WITH "BPC" AND FILLING IN ALL OTHER APPLICABLE INFORMATION
- 4. STANDPIPE SIZE
- 3" [80] SCH. 40 (STANDARD)
- CONSULT FACTORY FOR OPTIONAL STANDPIPE SIZE AND/OR SCHEDULE (DEPENDENT ON OPERATING CONDITIONS)
- 5. MATERIALS OF CONSTRUCTION
- CONSULT "MAGNICATOR® II MAGNETIC LIQUID LEVEL INDICATION PRODUCTS" (BULLETIN M100.01) FOR A COMPLETE LIST OF AVAILABLE MATERIALS (I.E., BYPASS CHAMBERS AVAILABLE IN SAME MATERIALS AS MAGNICATOR® II)
- 6. PROCESS CONNECTIONS
- ½" [15] THRU 1" [25] ANSI/ASME RAISED-FACE WELD-NECK FLANGES (STANDARD)
- 1 ½" [40] THRU 6" [150] ANSI/ASME RAISED-FACE WELD-NECK FLANGES (REDUCED TO 1") AVAILABLE ON REQUEST (MAY REQUIRE INCREASE IN SECTION A-A DIMENSION SHOWN)
- (2) SIDE CONNECTIONS (STANDARD)
- (2+) SIDE CONNECTIONS AVAILABLE ON REQUEST
- 7. DRAIN CONNECTION
- ½" [15] FNPT (SHOWN) (STANDARD)
- ½" [15] THRU 1 ½" [40] FNPT, MNPT, FSW, & MSW
- ½" [15] TO 4" [100] RAISED-FACE ANSI/ASME & DIN FLANGED
- 8. GUIDED WAVE RADAR (GWR) TRANSMITTER
- WHEN SUPPLIED W/ A GWR TRANSMITTER, THE GWR PROBE LENGTH WILL EXTEND 2" BELOW THE BOTTOM PROCESS CONNECTION
- TOTAL PROBE LENGTH = CENTERS + 2" + X DIMENSION (SEE TABLE AT TOP OF DRAWING)


OPTION	Х	
W/O STEAM COMPENSATION	8.000"	
W/ STEAM COMPENSATION	18.000"	

PLUG 1/2" [15] NPT

(SEE GENERAL NOTE 7)







Clark·Reliance®

16635 FOLTZ PARKWAY

STRONGSTWILE ON AMARICA

STRONGSVILLE, OH 44149 USA (440) 572-1500 | www.clarkreliance.com © Clark-Reliance® Corporation. All Rights Reserved.

JERGUSON<sup>®</sup>

MODEL BPC-SF

BYPASS CHAMBER (W/ 150-300#

ANSI/ASME WELD NECK FLANGES)

DRAWN: SSF
CHECKED: MK
DATE: 4/14/2014
REVISION: 0
DRAWING NO.:
REV.:

BPC-SF1-WN
0